INVENTORY BEDS

3,286

UNDER CONSTRUCTION BEDS

PRE-LEASING -100.0%

VACANCY RATE

MARKET RENT/BED

MARKET SALE PRICE/UNIT

MARKET CAP RATE

Prior Period 2,650

Key Metrics

Availability		
Vacant Beds	152 🖡	
Asking Rent/SF	\$1.83 \$	
Concession Rate	0.2% ♥	
Studio/1BR Asking Rent	\$782 ₩	
2 Bedroom Asking Rent/Bed	\$822	
3 Bedroom Asking Rent/Bed	\$707 ₩	
4+ Bedroom Asking Rent/Bed	\$725 🖡	

Inventory	
Existing Buildings	7 🛊
Average Beds Per Bldg	469 ▲
12 Mo Demolished Beds	0
Avg Dist to Nearest Campus	0.7 mi
12 Mo Construction Starts Beds	0
12 Mo Delivered Beds	636 ▲
12 Mo Avg Delivered Beds	91 🖡

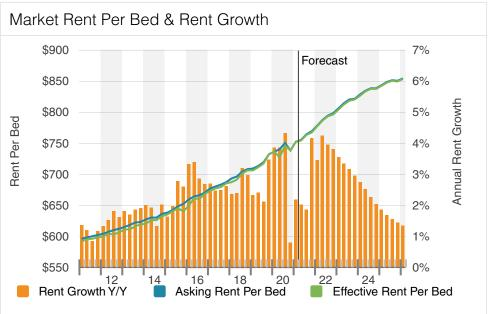
Sales Past Year		
Transaction Per Unit	-	
Transaction Per Bed	-	
Sales Volume	\$O ♦	
Properties Sold	O ♦	
Transaction Cap Rate	-	
Asking Rent/Bed	-	
Asking Rent/SF	-	

Demand	
12 Mo Absorp % of Inventory	19.2% ♦
Median Household Income	51.9K
Population Growth 5 Yrs 20-29	-12.4%
Population Growth 5 Yrs 30-39	12.7%
Population Growth 5 Yrs 40-54	11.7%
Population Growth 5 Yrs 55+	5.4%
Population Growth 5 Yrs	5.2%

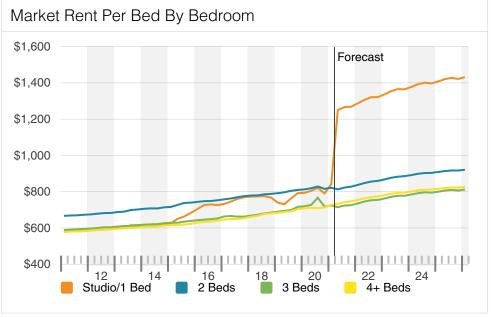
Key Performance Indicators



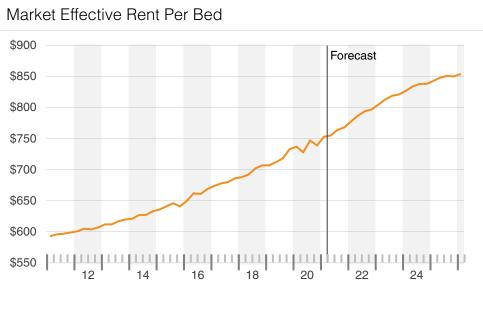


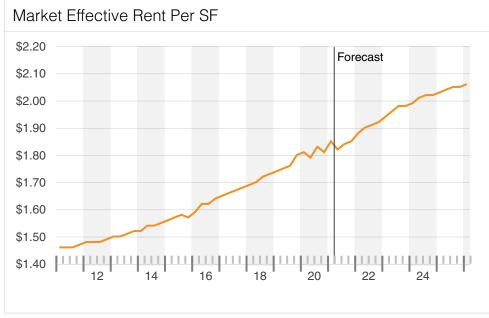


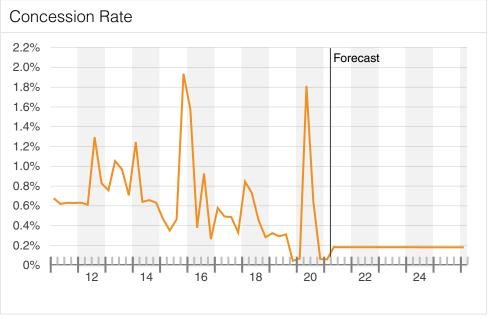


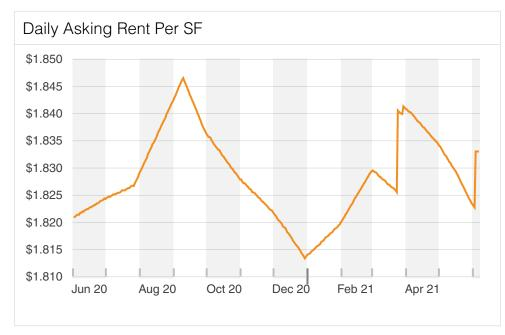


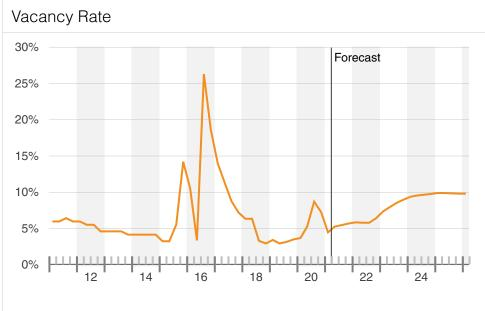


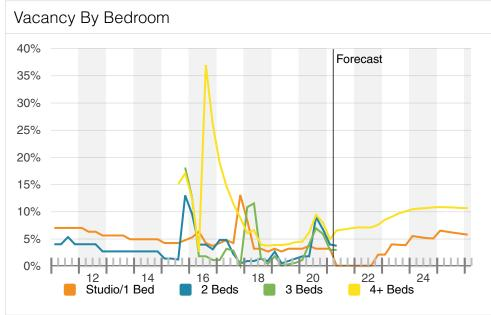


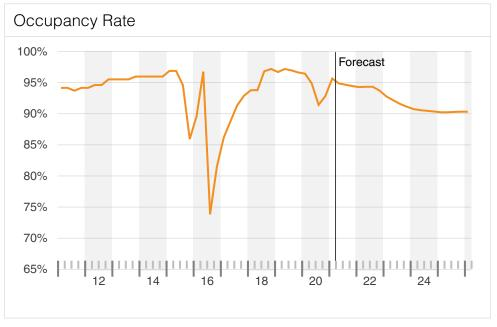


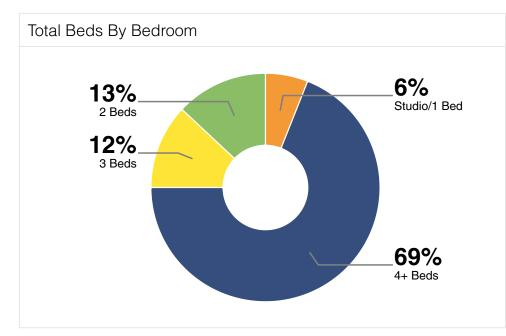


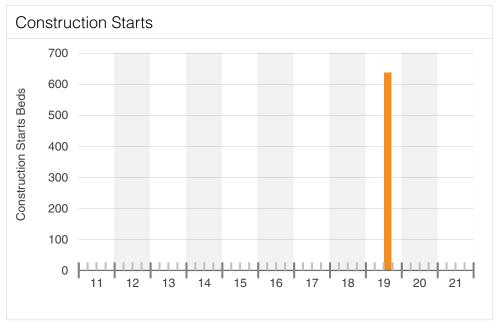


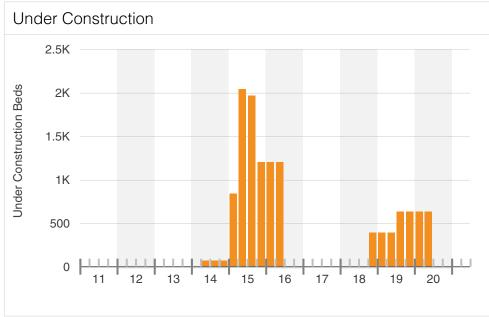


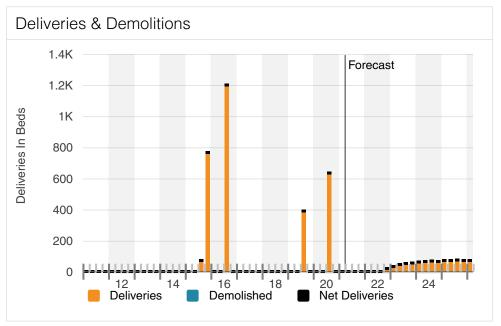


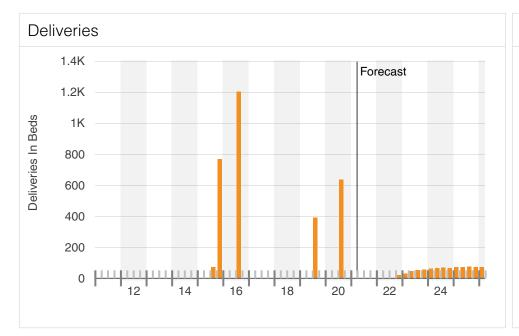










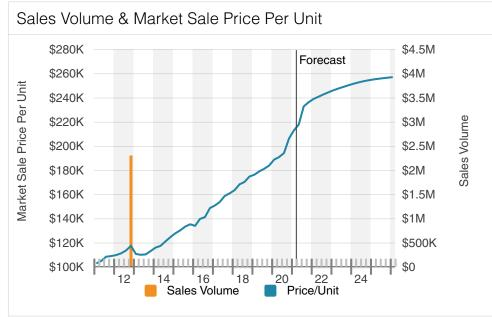


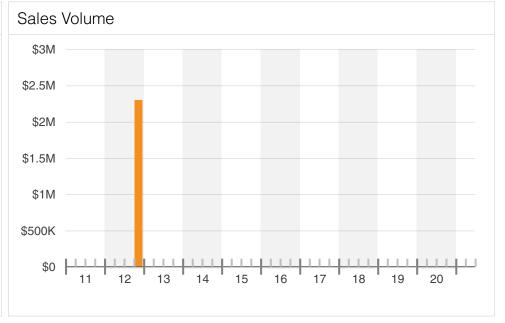
Demolitions

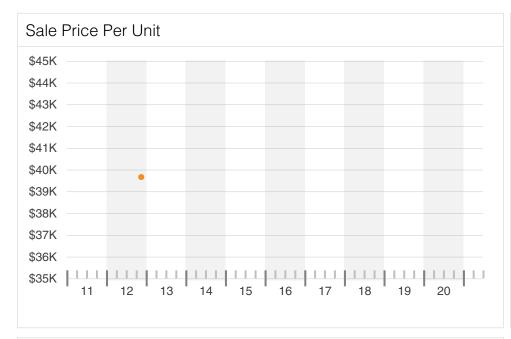
No Data Available



No data available for the past 10 years







Sale To Asking Price Differential

No Data Available



Data for this series is considered to be insufficient

